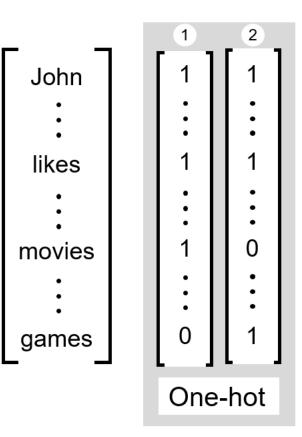
University of Ljubljana, Faculty of Computer and Information Science

Sparse text representations

Prof Dr Marko Robnik-Šikonja Natural language processing, Edition 2024



Contents

- distributional semantics
- bag-of-words
- document similarity
- tf-idf weighting
- PPMI weighting
- use in information retrieval
- information retrieval evaluation

Distributional semantics



You shall know a word by the company it keeps

Firth, J. R. (1957). A synopsis of linguistic theory 1930–1955. In Studies in Linguistic Analysis, p. 11. Blackwell, Oxford.



"The meaning of a word is its use in the language" Ludwig Wittgenstein, PI #43

Distributional semantics

- a baseline for a distributional word similarity
- first-order co-occurrence of words (syntagmatic association), words that are typically nearby each other: wrote, book, or poem
- second-order co-occurrence (paradigmatic association), words with similar neighbors: wrote, said, or remarked

We define a word as a vector

- Called an "embedding" because it's embedded into a space
- The standard way to represent meaning in NLP
- Fine-grained model of meaning for similarity
 - NLP tasks like sentiment analysis
 - With words, requires **same** words to be in training and test
 - With embeddings: ok if **similar** words occurred!
 - Question answering, conversational agents, etc

Two kinds of embeddings

- sparse, e.g., tf-idf
 - A common baseline model
 - Sparse vectors
 - Words are represented by a simple function of the counts of nearby words

• dense, e.g., word2vec

- Dense vectors
- Representation is created by training a classifier to distinguish nearby and faraway words

Word embeddings

• embeddings shall transform syntactic and semantic similarity of words into vector space (as distances and directions)

Sparse vector representation

• An elephant is a mammal. Mammals are animals. Humans are mammals, too. Elephants and humans live in Africa.

Africa	animal	be	elephant	human	in	live	mammal	too
1	1	3	2	2	1	1	3	1

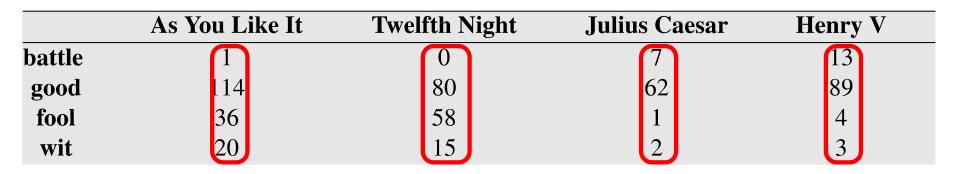
9 dimensional vector (1,1,3,2,2,1,1,3,1)

In reality this is sparse vector of dimension |V| (vocabulary size in order of 10,000 dimensions)

Similarity between documents and queries in vector space.

Vectors and documents

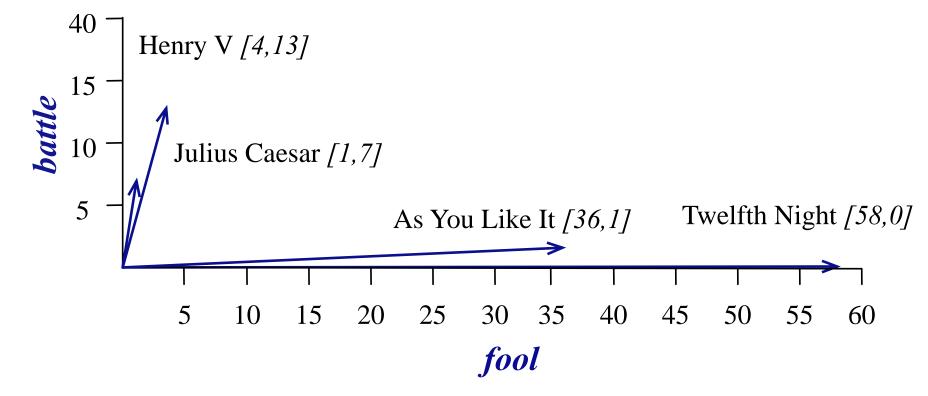
- a word occurs in several documents
- a document contains several words
- both words and documents are vectors
- an example: Shakespeare



- term-document matrix, dimension |V| x |D|
- a sparse matrix

Visualizing document vectors





• the difference between dramas and comedies

Vectors are the basis of information retrieval

	As You Like It	Twelfth Night	Julius Caesar	Henry V
battle		0	7	13
good fool	14	80	62	89
fool	36	58	1	4
wit	20	15	2	3

- Vectors are similar for the two comedies
- Different than the history
- Comedies have more fools and wit and fewer battles.

Words can be vectors too

	As You Like It	Twelfth Night	Julius Caesar	Henry V
battle	1	0	7	13
good	114	80	62	89
fool	36	58	1	4
wit	20	15	2	3

battle is "the kind of word that occurs in Julius Caesar and Henry V"

fool is "the kind of word that occurs in comedies, especially Twelfth Night"

Reminders from linear algebra

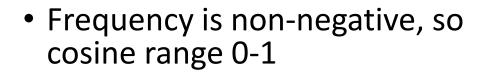
dot-product
$$(\vec{v}, \vec{w}) = \vec{v} \cdot \vec{w} = \sum_{i=1}^{N} v_i w_i = v_1 w_1 + v_2 w_2 + \dots + v_N w_N$$

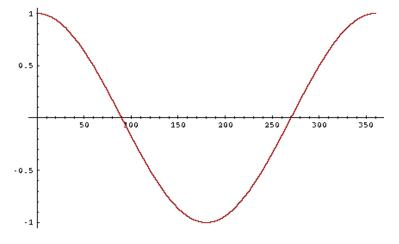
vector length
$$|\vec{v}| = \sqrt{\sum_{i=1}^{N} v_i^2}$$

Cosine as a similarity metric

- -1: vectors point in opposite directions
- +1: vectors point in same directions
- 0: vectors are orthogonal

14





Text similarity

- morphological (respect-respectful, podoba-podobnost)
- spelling (theater-theatre, poskus poizkus)
- sinonymy (talkative-chatty, zgovoren gostobeseden)
- homophony (raise-raze-rays, vrat 1. skl in 2. sk vrata)
- semantic (cat-tabby, mačka-siamka)
- sentence (paraphrases)
- document (two news of the same event)
- cross-lingual (Japan-Nipon, or translated document)

How similar are two strings?

- - The user typed "graffe" Which is closest?
 - graf
 - graft
 - grail
 - giraffe

- Spell correction
 Computational Biology
 - Align two sequences of nucleotides

AGGCTATCACCTGACCTCCAGGCCGATGCCC TAGCTATCACGACCGCGGTCGATTTGCCCGAC

• Resulting alignment:

-AGGCTATCACCTGACCTCCAGGCCGA--TGCCCC---TAG-CTATCAC--GACCGC--GGTCGATTTGCCCGAC

Also for Machine Translation, Information Extraction, Speech Recognition ٠

Edit Distance

- The minimum edit distance between two strings is the minimum number of editing operations
 - Insertion
 - Deletion
 - Substitution
- needed to transform one into the other
- Example: intention and execution

Document similarity

- Assume orthogonal dimensions
- Cosine similarity
- Dot (scalar) product of vectors

$$\cos(\Theta) = \frac{A \cdot B}{|A||B|}$$

Weighted similarity

Between query and document

$$sim(q,d) = \frac{\sum_{b} w_{b,d} \cdot w_{b,q}}{\sqrt{\sum_{b} w_{b,d}^2} \cdot \sqrt{\sum_{b} w_{b,q}^2}}$$

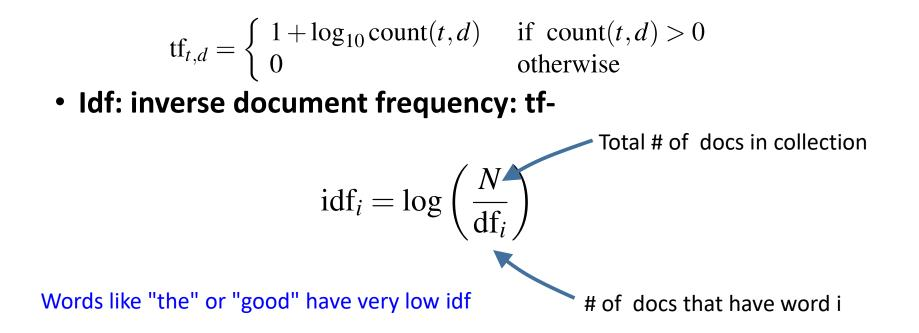
• Ranking by the decreasing similarity

But raw frequency is a bad representation

- Frequency is clearly useful; if *sugar* appears a lot near *apricot*, that's useful information.
- But overly frequent words like *the, it,* or *they* are not very informative about the context
- Need a function that resolves this frequency paradox!

tf-idf: combine two factors

• **tf: term frequency**. frequency count (usually log-transformed):



tf-idf value for word t in document d:

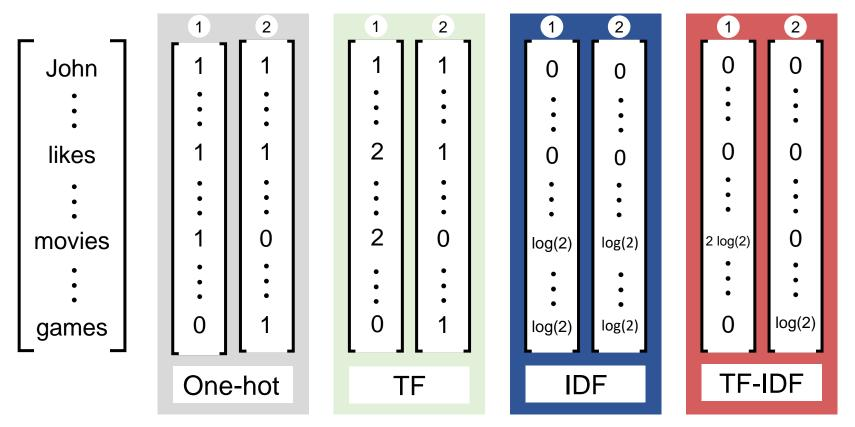
$$w_{t,d} = \mathrm{tf}_{t,d} \times \mathrm{idf}_t$$

Weights in bag-of-words text representations

Sentences

1."John likes to watch movies. Mary likes movies too."

2."John also likes to watch football games."



Evaluation of information retrieval

• How to compare different text representations, weightings, algorithms, etc?

Performance measures for information retrieval

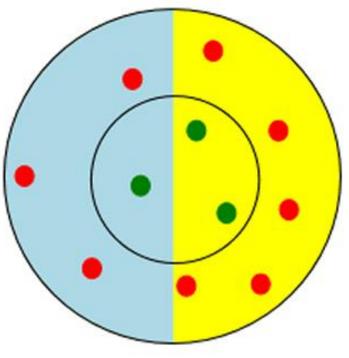
- Subjective measures
- Statistical measures
- Precision, recall
- A contingency table analysis of precision and recall

	Relevant	Non-relevant	
Retrieved Not retrieved	$a \\ c \\ a + c = n$	$b \\ d \\ b + d = N - n$	a + b = m c + d = N - m a + b + c + d = N

Precision and recall

- *N* = number of documents in collection
- *n* = number of important documents for given query *q*
- *m* = number of retreived documents
- Search returns *m* documents including *a* relevant ones
- Precision P = a/m proportion of relevant document in the obtained ones
- recall R = a/n
 proportion of obtained relevant documents in all relevant documents

An example: low precision, low recall





Returned Results

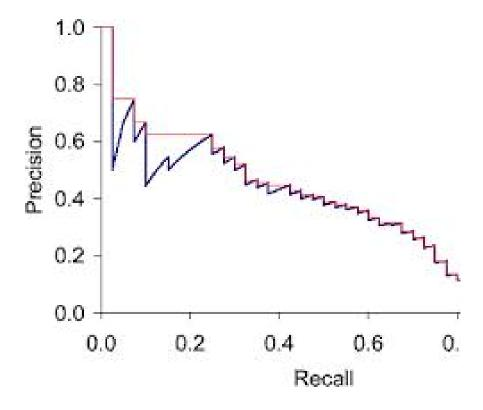


Not Returned Results

Relevant Results

Irrelevant Results

Precision-recall graphs



F-measure

• combine both P and R

$$F_{\beta} = \frac{(1+\beta^2) \cdot P \cdot R}{\beta^2 P + R} \text{ for } \beta > 0$$
$$F_1 = \frac{2 \cdot P \cdot R}{P + R}$$

- Weighted precision and recall
- β =1 weighted harmonic mean
- Also used β =2 or β = 0.5

measure@k

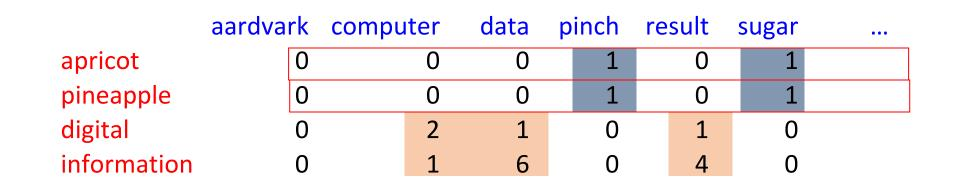
- for large number of returned items, the precision may no longer be a relevant measure (why)
- Precision@k is a precision achieved for the first k returned items
- Recall@k is a recall achieved for the first k returned documents
- Analogously, F1@k
- Weakness: Recall@k increases with larger k

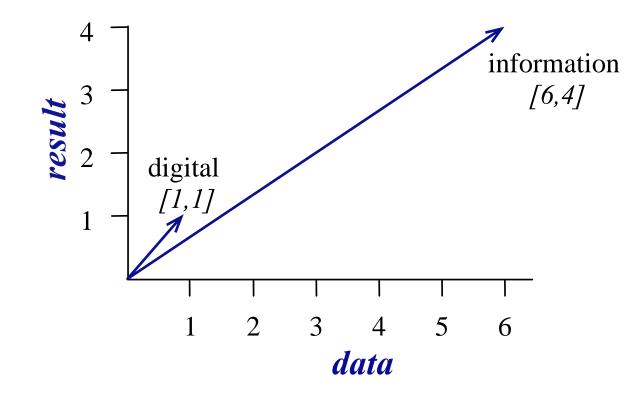
Word similarity with word-word matrix (or "term-context matrix")

• Two words are similar in meaning if their context vectors are similar

sugar, a sliced lemon, a tablespoonful of **apricot** their enjoyment. Cautiously she sampled her first **pineapple** well suited to programming on the digital **computer**.

jam, a pinch each of, and another fruit whose taste she likened In finding the optimal R-stage policy from for the purpose of gathering data and **information** necessary for the study authorized in the





Document similarity based on words

- Compare two words using cosine similarity to see if they are similar
- Compare two documents
 - Take the centroid of vectors of all the words in the document
 - Centroid document vector is:

$$d = \frac{w_1 + w_2 + \dots + w_k}{k}$$